Wire protection pulley for Cast-in lifting hoops



Application Instruction

Our products from the division BUILDING SOLUTIONS

SERVICES

- On-site tests -> we ensure that your requirements are properly covered by our planning.
- >> Test reports -> for your safety and documentation.
- Trainings -> the knowledge of your employees from planning and production is enhanced by our experts on site, online or via webinar.
- » Planning support -> latest design software, planning documents, CAD data and much more can be downloaded any time from www.philipp-group.de.

HIGH DEMANDS ON PRODUCT SAFETY AND PRACTICALITY

» Close cooperation with notified bodies and - if necessary approval of our solutions.

TECHNICAL DEPARTMENT

Our expert-team will support you at any time during your planning phase with detailed advice.



GENERAL PRODUCT INFORMATION

The Wire protection pulley is an accessory for the PHILIPP Cast-in lifting hoop and is used to protect the wire respectively to ensure the capacity of the Cast-in lifting hoop. It is available as a steel or plastic (POM) version.

When the Wire protection pulley is used a strong deformation of the wire rope caused by too small radii at the loading point is avoided.

The Wire protection pulley is also available as a complete set for the different load classes and consists of a Wire protection pulley, a high strength shackle with eye bolt and a master link (see table 2).

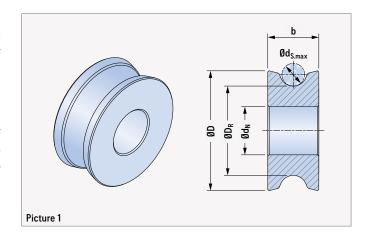


TABLE 1: DIMENSIONS

Ref. no.	Туре	ØD	$\emptyset D_R$ $(\emptyset D_R \ge 3.5 \times \emptyset d_S)$	Ød _{S.max}	Ød _N	b	Weight	For Cast-in lifting hoop
		(mm)	(mm)	(mm)	(mm)	(mm)	(kg/pc.)	(Type)
Version: steel								
44SR008020	2.0	43	31.5	9.0	17.0	18.0	0.12	AS 0.8 - AS 2.0
44SR025063	6.3	75	56.0	16.0	28.0	32.0	0.75	AS 2.5 - AS 6.3
44SR080160	16.0	112	84.0	24.0	44.0	56.0	2.90	AS 8.0 - AS 16.0
44SR200250	25.0	148	112.0	32.0	53.0	68.0	6.25	AS 20.0 - AS 25.0
44SR280520	52.0	202	154.0	44.0	73.0	95.0	16.40	AS 28.0 - AS 52.0
44SR570990	99.0	256	196.0	56.0	98.0	140.0	29.00	AS 57.0 - AS 95.0
Version: plastic (POM)		-						
44SR008020P0M	2.0	43	31.5	9.0	17.0	18.0	0.02	AS 0.8 - AS 2.0
44SR025063P0M	6.3	75	56.0	16.0	28.0	32.0	0.13	AS 2.5 - AS 6.3
44SR080160P0M	16.0	112	84.0	24.0	44.0	56.0	0.52	AS 8.0 - AS 16.0
44SR200250P0M	25.0	148	112.0	32.0	53.0	68.0	1.12	AS 20.0 - AS 25.0
44SR280520P0M	52.0	202	154.0	44.0	73.0	95.0	2.95	AS 28.0 - AS 52.0
44SR570990P0M	99.0	256	196.0	56.0	98.0	140.0	5.23	AS 57.0 - AS 95.0

TABLE 2: WIRE PROTECTION PULLEY IN A SET / SET COMPONENTS

Ref	. no.		1	2	3
Steel	Plastic (POM)		Wire protection pulley (Type)	Shackle (acc. to DIN EN 13889) (Nominal size)	Master link (acc. to DIN EN 1677-4) (Nominal size)
44SR008020K	44SR008020P0MK	3	2.0	2.0	A13
44SR025063K	44SR025063P0MK		6.3	6.5	A22
44SR080160K	44SR080160P0MK		16.0	17.0	A36
44SR200250K	44SR200250P0MK	5	25.0	25.0	A45
44SR280520K	44SR280520P0MK		52.0	55.0	A56
44SR570990K	44SR570990P0MK	ACB.	99.0	120.0	A90

PHILIPP Wire protection pulley

TECHNICAL INFORMATION / APPLICATION

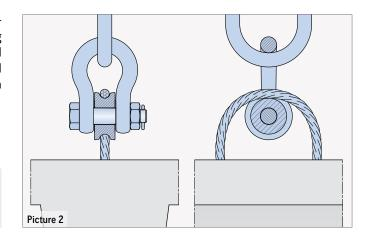
TECHNICAL INFORMATION

If wire ropes are bent round a bolt or hook the lateral pressure under tensile load might cause a reduction of the minimum breaking load of the wire rope. Based on an investigation of the accredited rope testing centre in Bochum, Germany, and results determined empirically it is advantageous not to fall below a special proportion between deviation radius and wire rope diameter.



TRANSITION RADIUS

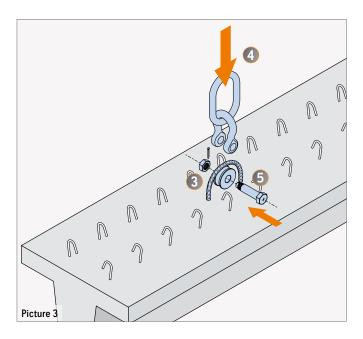
By using the Wire protection pulley the given transition radii of the Installation and Application Instruction for Cast-in lifting hoops are met.

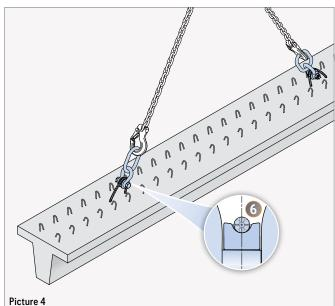


APPLICATION


- ① Dismantling of the Wire protection pulley and the bolt from the shackle (delivered pre-assembled).
- ② Supply of the components at production site.

 Attention: Cleaning of the components and visual inspection for damages and inadmissible wear! If such impairments are detected the components must be marked as inoperative and must not be used anymore.
- Ossitioning of the Wire protection pulley parallel to the wire rope of the Cast-in lifting hoop.
 Attention: If the elements' surface is sloped the Wire protection pulley must be prevented from inadvertent rolling.
- Conduct the jaw of the shackle above the wire rope and the Wire protection pulley.
 - Advice: Preferably, this step runs from the side, as the master link can be put down here on the concrete surface.
- Positioning of shackle eyes axial to the Wire protection pulley centre and lock of the position by mounting the shackle bolt. After this, securing the shackle bolt by a nut screwed on and a split pin.
- Lifting of the master link and fixation to the hook. Visual inspection of centric position of the Cast-in lifting hoop in the groove of the Wire protection pulley.





NOTES





PHILIPP GmbH Headquarters

Lilienthalstraße 7-9 63741 Aschaffenburg

- **49** 6021 40 27-0
- @ info@philipp-gruppe.de

PHILIPP GmbH **Production and logistics**

Hauptstraße 204 63814 Mainaschaff

- **49** 6021 40 27-0
- @ info@philipp-gruppe.de

PHILIPP GmbH Office Coswig

Roßlauer Straße 70 06869 Coswig/Anhalt

- +49 34903 6 94-0
- @ info@philipp-gruppe.de

PHILIPP GmbH Office Neuss

Sperberweg 37 41468 Neuss

- · +49 2131 3 59 18-0
- @ info@philipp-gruppe.de



PHILIPP Vertriebs GmbH

Pfaffing 36 5760 Saalfelden / Salzburg

- +43 6582 7 04 01
- @ info@philipp-gruppe.at











www.philipp-group.de